TRUSTED BATTERY SOLUTIONS


















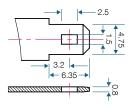


PS-1270VdS 12V 7.00 AH @ 20-hr. 12V 6.53 AH @ 10-hr.

Rechargeable Sealed Lead Acid Battery PS - General Purpose Series

TERMINALS: (mm)

F1: Ouick disconnect tabs. 0.187" x 0.032" - Mate with AMP. INC. FASTON "187" series



Torque - Not Applicable

FEATURES

- VdS and NCP approved VRLA battery
- Absorbent Glass Mat (AGM) technology for superior performance
- Valve regulated, maintenance free spill proof construction
- Power/volume ratio yielding excellent energy density
- Rugged vibration and impact resistant ABS case and cover
- Gas recombination technology

APPROVALS

- Approved for transport by air. D.O.T., I.A.T.A., F.A.A. and C.A.B. certified
- U.L. recognized

Power Sonic Chargers

- ISO9001:2015 Quality management systems
- VdS
- NCP

DIMENSIONS: inch (mm)



5.94 (151) W: 2.55 (65) 3.70 (94) HT: 3.93 (100)

Tolerances are +/- 0.04 in. (+/- 2mm) for height dimensions. All data subject

to change without notice.

Η



PERFORMANCE SPECIFICATIONS

Nominal Voltage	12 volts (6 cells)
Nominal Capacity 20-hr. (350mA to 10.50 volts) 10-hr. (653mA to 10.50 volts) 5-hr. (1.16A to 10.20 volts) 1-hr. (4.26A to 9.00 volts)	7.00 AH 6.53 AH 5.80 AH 4.26 AH
Approximate Weight	4.81 lbs. (2.18 kg)
Internal Resistance (approx.)	28.0 milliohms
Max Short-Duration Discharge Current (10 Sec.)	70.0 amperes
Shelf Life (% of nominal capacity at 68°F (20°C) 1 Month 3 Month 6 Month	97% 91% 83%
Operating Temperature Range Charge Discharge	5°F (-15°C) to 122°F (50°C) -4°F (-20°C) to 140°F (60°C)
Case	ABS Plastic

CORPORATE HEADOUARTERS (USA AND INTERNATIONAL EXCLUDING EMEA)

Power-Sonic Corporation

7550 Panasonic Way, San Diego, California 92154

T: +1 (619) 661 2020

F: +1 (619) 661 3650

E: customer-service@power-sonic.com

PSC-12800A-C

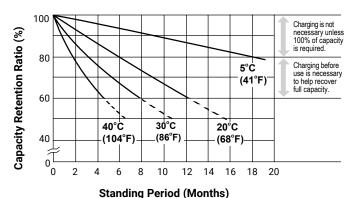
PSC-121000-PC



PS-1270VdS 12V7.00 AH @ 20-hr. 12V 6.53 AH @ 10-hr.

Rechargeable Sealed Lead Acid Battery PS - General Purpose Series

SHELF LIFE & STORAGE



CHARGING

Cycle Applications: Apply constant voltage charge at 2.35v/c - 2.45v/c (14.1 - 14.7v for 12v Monobloc) at 20°C. Initial charging current should be set at less than 0.25C Amps. Switch to float charge to avoid overcharging.

"Float" or "Stand-By" Service: Apply constant voltage charge of 2.25v/c - 2.30v/c (13.5 to 13.8 volts for 12v Monobloc at 20°C. When held at this voltage, the battery will seek its own current level and maintain itself in a fully charged condition.

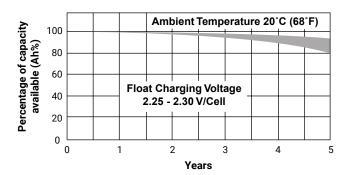
Temperature Compensation: Charging Voltage for both Cyclic and Standby applications should be regulated in relation to ambient temperature. As temperature rises charging voltage should be reduced to prevent overcharge and increased as temperature falls to avoid undercharge.

For further charging information including temperature compensation factors, see Power Sonic Technical Manual/ Power Sonic Charger specifications.

APPLICATIONS

- General purpose
- **Emergency lighting**
- Medical
- Fire and security

LIFE CHARACTERISTICS IN STAND-BY USE



CHARGERS

Power Sonic offers a wide range of chargers suitable for batteries with a variety of capacities.

Please refer to our website for more information on our switch mode and transformer type chargers.

Please contact our technical department for advice if you have difficulty in locating a suitable charger.

FURTHER INFORMATION

Please refer to our website www.power-sonic.com for a complete range of useful downloads, such as product catalogs, material safety data sheets (MSDS), ISO certification, etc.



Power-Sonic Corporation

7550 Panasonic Way, San Diego, California 92154

T: +1 (619) 661 2020 F: +1 (619) 661 3650

E: customer-service@power-sonic.com